
Wattyl®



FORESTWOOD[®]



Before you commence your project of finishing exterior timber, it is important that you prepare the surface properly. We recommend using Wattyl Forestwood Deck and Timber Cleaner, a highly effective cleaner designed to rejuvenate greying timber and remove surface mould, grime and naturally occurring tannins. This product prepares the timber allowing stains or oils to be better absorbed.





Weathering of new timber

Allow any new dense or resinous timbers such as Kwila,
Merbau, Vitex, Teak,
Tallowwood, Jarrah,
Blackbutt, Cypress
Pine and other
hardwood timbers to
weather for 4-6 weeks
before staining.

Allow new LOSP (Light Organic Solvent Preservative) Treated Pine to weather for 2 weeks prior to application.

If the timber has a shiny 'dressed' surface or patches on the surface from the timber production process, sand using 150 grit sandpaper or allow to weather for 2 weeks to improve adhesion and penetration of the oil, stain or varnish.



Colour and product choice

Decide on the product and colour you would like.

Choose an off-cut piece of timber and apply the product in exactly the same way, with the same number of coats, as you would on the actual surface.



Surface preparation

Ensure timber is clean, dry and free from dirt, grease, oil and other contaminants. Galvanised nails should be used to avoid rust stains.

If mould is present remove as much mould growth as possible by scraping and stiff brushing. Use Wattyl Forestwood Deck and Timber Cleaner following the label instructions, rinsing thoroughly and allowing to dry.



Application

Forestwood product thoroughly before and occasionally during use to ensure a uniform colour. For added colour consistency mix and box all cans on site before use.

Stir the chosen Wattyl

For Decking Stain apply one coat worked well into the timber using a good quality brush. Rough sawn timbers may require a second coat, but generally one coat is sufficient. For new work a second coat should

be applied after the first summer's weathering. For Deck and Timber Stain, Aquatech Decking Oil, ProDeck Oil and Deck & Furniture Oil apply 2 coats for new work. For Stain and Varnish apply 3 coats.

Resist the temptation to apply excess oil or stain. To be effective stains and oils must penetrate the timber, not remain on the surface. Excessive applications of oil or stain can create a varnished look that may lead to premature failure.

Caring

Exterior stained timber will benefit from yearly washing of the surface to remove surface contaminants. Use a mild cleaning agent, following label instructions.

It is not recommended to use high pressure water blasting on timber surfaces.

Maintenance

Regular maintenance of finished timber surfaces is important. It is a natural product, timber requires regular attention to prevent the onset of changes that can ultimately lead to deterioration. The timber type, finish, colour chosen and the customer's expectations are all involved in setting the maintenance cycle.

- Maintenance is further influenced by the degree of exposure to the elements, and, for walk-on surfaces, the level of foot traffic.
- Maintenance periods are based on the ongoing requirement to maintain an acceptable appearance on the same timber surface.
- Stains and oils are designed to penetrate the timber. Application of
 excess stain or oil will form a layer on the surface, giving no benefit
 and may ultimately peel off. It is recommended that when maintaining
 stained or oiled timber, the exposed, weathered areas are spot stained
 or oiled on the bare parts, allowed to dry, then one full coat applied over
 the whole area. This avoids the excessive build-up of stain or oil on the
 sheltered areas.

Why do we stain or oil wood?

Staining or oiling enhances the timber grain, maintaining a natural look, whilst protecting the wood. Staining is recommended on new or previously stained or oiled rough sawn or suitably prepared dressed timber. Stains and oils provide protection against UV light. Though stained or oiled timber requires more frequent maintenance than painted timber, stains and oils are easier to maintain than a paint coating.

Benefits of water-based stains and oil

Low odour, low solvent content – reduced impact on the environment, combines penetrating properties of a stain or oil with the durability of an acrylic for advanced weather resistance.



The quick and easy way to select Australia's best selling timber coatings

Wattyl **Forestwood** Aquatech **Decking Oil**

A low odour, waterbased decking oil that produces a rich, transparent finish in desired timber tones without hiding the natural timber grain.

Wattyl Forestwood Deck and **Furniture Oil**

Wattyl Deck and Furniture Oil helps protect and enhance the natural beauty of timber decks and garden furniture. It will highlight the grain and natural texture of your timber.

Wattyl **Forestwood ProDeck Oil**

Wattyl Forestwood ProDeck Oil is a revolutionary transparent waterbased decking oil for exterior decks and timber surfaces.

Wattyl Forestwood Deck and **Timber Stain**

A low-odour, waterbased stain that applies easily and dries quickly. It's revolutionary hybrid technology combines the penetrating properties of a stain with the durability and user-friendliness of an acrylic for advanced

Wattyl Forestwood Decking Stain

An oil-rich penetrating stain that adds colour and protection whilst allowing the grain

Wattyl Forestwood Stain and Varnish

A transparent polyurethane in natural timber tones which provides a beautiful satin finish whilst sealing and protecting timber from the elements.

Wattyl Forestwood **Exterior and Marine Varnish**

Provides a tough, high gloss finish specially formulated to protect exterior and marine timber surfaces from salt water spray, wind and the sun's ultraviolet rays.



Good

Better
 Best













	Water-Based	Oil-Based	Water-Based	Water-Based	Oil-Based	Oil-Based	Oil-Based
Timber decking (new or old)	••	•••	•••	•••	•••	•••	
Outdoor furniture	•	• •	•••	•••	•••	•••	
Bare timber - non walk on (new or old)	••	• •	•••	•••	•••	•••	•••
Weathered oil or stain finishes	••	• •	•••	• •	••		
Timber weatherboards				••	••	••	• •
Gates	•	•	• •	•••	•••	•••	•••
Pergolas	•	•	••	•••	•••	•••	•••
Fences	•	•	••	•••	•••	•••	•••
Retaining walls	•	•		••	••		
Exterior rough sawn timber	••	• •	•••	•••	•••		
Window frames				•••	•••	•••	•••
Shutters				•••	•••	•••	•••
Doors			•	•••	•••	•••	•••
Handrails	•	•	••	•••	•••	•••	•••
Timber steps	••	• •	•••	•••	•••	•••	
Timber masts & spars				••.			•••

^{*} When overcoated with Wattyl Forestwood Exterior and Marine Varnish

Wattyl Forestwood ProDeck Oil

A revolutionary transparent water-based decking oil for exterior decks and timber surfaces.









New Kwila/Merbau

New Redwood

Wattyl Forestwood Aquatech Decking Oil

A low odour, water-based decking oil that produces a rich transparent finish to enhance the timber's natural grain.









Kwila/Merbau

Redwood on Pine

Wattyl Forestwood Deck and Furniture Oil

Protects and enhances the natural beauty of timber decks and garden furniture, highlighting the grain and natural texture of your timber.











Natural Kwila/Merbau

Always test your finishes on an offcut of timber to ensure the colour is what you expected. Different timber varieties can affect the tone of a colour.



Wattyl Forestwood Deck and Timber Stain

A low odour, water-based stain that applies easily and dries quickly to produce a rich, semi-transparent finish which gives the desired colour without completely hiding the natural timber grain.





Snow Gum

Weathered Eucalypt

Silver Birch

Aged Oak

Kowhai on Pine

Red Beech

Wild Cherry

Washed Charcoal



Deep Forest

Rustic Oak

Walnut Brown

Mission Brown

Tasman Storm



Pinewood on Pine

Mountain Blue

Sage Brush

White Oak

Colorado on Pine

Black Bean

Black Opal on Pine



























Wattyl Forestwood Decking Stain

A penetrating oil-based protective stain specifically for walk-on timber surfaces. Ideal for use on durable softwoods and close grained hardwoods used for decking.







Black Bean

Rustic Oak

Wattyl Forestwood Stain and Varnish

A transparent stain and varnish in one which produces a subtle satin finish whilst still showing the timber's natural grain.



Wattyl Forestwood Exterior and Marine Varnish

Provides a tough, high gloss finish specially formulated to protect exterior and marine timber surfaces. Designed with protection in mind, it provides long-lasting protection from salt water spray, wind and the sun's ultraviolet rays.



Mission Brown



Wattyl Forestwood Aquatech Decking Oil



Designed with protection in mind, this hybrid technology combines the penetrating properties of an oil with the durability of an acrylic for advanced weather resistance. It's water repellent and contains mould inhibitors for added protection.









Use on: Decks, steps, pergolas, gates, fences and outdoor furniture. Apply with: Brush or applicator Touch dry: 15-30 minutes

natural timber grain.

Recoat: 15-30 minutes wet on wet, or after 2 hours Clean up: Water Coverage: Up to 10m² per litre

Characteristics: A low odour, water-based

decking oil that produces a rich, transparent

finish in desired timber tones without hiding the

Number of Coats: 2 Pack Size: 1L, 5L, 10L



Wattyl Forestwood Deck and Furniture Oil



Wattyl Forestwood Deck and Furniture Oil highlights the natural grain, colour and texture of timber and is versatile and easy to apply. It's resistant to fungus and mould and is suitable for most decking and garden furniture

Characteristics: Deck and Furniture Oil helps protect and enhance the natural beauty of timber decks and garden furniture, highlighting the grain and natural texture of your timber. Use on: Exterior timber decks and outdoor timber furniture in new or good condition. Apply with: Brush or applicator

Touch dry: 4-8 hours Recoat: 24 hours minimum Clean up: Mineral Turps

Coverage: Up to 4-12m² per litre

Number of coats: 2 Pack size: 1L, 5L, 10L



Wattyl Forestwood ProDeck Oil



Utilising Wattyl's 3x Advanced Performance you can achieve: 3x longer - lasts up to 3 times longer than traditional decking oils: with 3-way protection against moisture, UV light, mould and fungus, 3x faster - up to 3 times faster job completion when compared to traditional decking oils.













similar weathered oil or stain finishes.

Apply with: Brush or applicator

Characteristics: Wattyl Forestwood ProDeck

Oil is a revolutionary transparent water-based

Use on: Ideal for timber decks, steps, pergolas,

Suitable for use on exterior bare timbers or over

gates, fences and outdoor timber furniture.

decking oil for exterior decks and timber surfaces.

Number of Coats: 2 Pack Size: 1L, 5L, 10L



Wattyl Forestwood Deck and Timber Stain



Designed with protection in mind, this revolutionary hybrid technology combines the penetrating properties of a stain with the durability and userfriendliness of an acrylic for advanced weather resistance. It is water repellent and contains mould inhibitors for added protection. With a low solvent content it has a reduced impact on the environment.









Characteristics: A low odour, water-based stain that applies easily and dries quickly. It is water repellent, provides UV protection and resists mould and fungus. Projects can be completed in one day.

Use on: Timber decks, steps, pergolas, windows, gates and outdoor furniture.

Apply with: Brush or applicator Touch Dry: 15-30 minutes

Recoat: 15-30 minutes wet on wet or after 2 hours

Clean up: Water Coverage: 6 -12m² per litre Number of coats: 2 Pack size: 1L, 5L, 10L



Wattyl Forestwood Decking Stain

With an oil rich formula,

Stain penetrates the timber

to protect and enhance the

surface that won't mark skin or









clothing.








Characteristics: An oil-rich penetrating stain that adds colour and protection whilst allowing the grain to show. Decking Stain offers a number of standard colour stain options to suit your environment.

Use on: Exterior timber decks, verandahs and pergolas in new or good condition.

Apply with: Brush or applicator Touch dry: 4-8 hours Recoat: 24 hours minimum Clean up: Mineral Turps Coverage: 4 -12m² per litre Number of coats: 1-2



Wattyl Forestwood Stain and Varnish



varnish designed with superior durability in mind. It contains 3-way UV protection against the damaging effects of the sun. It is water repellent and microporous for optimum moisture control, and contains mould inhibitors for added protection.

A tough and flexible stain and

Characteristics: A transparent polyurethane in natural timber tones which provides a beautiful satin finish whilst sealing and protecting timber from the elements.

Use on: Decks, doors, pergolas, handrails, gates, and outdoor furniture.

Apply with: Brush, applicator or spray gun

Touch dry: 1-2 hours

Recoat: 24 hours minimum Clean up: Mineral Turps Coverage: Up to 12m² per litre Number of Coats: 3 Coats Pack Size: 1L, 5L







Wattyl Forestwood Exterior and Marine Varnish



Wattyl Forestwood Exterior and Marine Varnish provides a tough, high gloss finish specially formulated to protect exterior and marine timber surfaces. Designed with protection in mind, it provides long-lasting protection from salt water spray, wind and the sun's ultraviolet rays.









Characteristics: Contains a highly effective UV absorber to counter the destructive effects of the sun's rays which can darken and discolour exterior woodwork. Provides long-lasting protection from salt water spray, wind and the sun's ultraviolet rays.

Use on: Doors, window frames, shutters, weatherboards, railings, masts spars and other exterior timber.

Apply with: Brush or spray gun

Touch dry: 6 hours Recoat: 24 hours Clean up: Mineral Turps Coverage: Up to 12m² Number of coats: 4 minimum Pack size: 500ml, 1L, 5L



Wattyl Forestwood Deck and Timber Cleaner



A highly effective cleaner designed to rejuvenate greying timber and to prepare timber and Timber Cleaner removes

Characteristics: Cleans and rejuvenates exterior timber surfaces prior to applying a topcoat

Use on: Decks, outdoor timber furniture, weather boards, gates, fences and BBQ trolleys.

Apply with: Stiff brush Rinse off: 15-20mins Clean up: Water

Coverage: 4-8m² per litre when diluted

Pack Size: 1L, 4L

Each product type will give you a very different look and feel with varying levels of maintenance.



Oils are recommended for use when you want to achieve a transparent finish which adds a rich sheen to the timber. Oils allow the timber tone and grain to show through the finish. They protect timber by reducing the effects of water and sunlight. Oils require regular levels of maintenance (as a guide, every 6-12 months).



Stains

A semi-transparent finish which adds colour while still highlighting the natural grain. Recommended for when you want to subtly change the colour of timber. Previously painted surfaces cannot be stained. Stains require moderate levels of maintenance (as a guide, every 1-3 years). Easier to maintain than a paint coating.



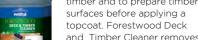
Varnishes

Varnishes, including stain and varnishes, are tough, film-forming coatings that provide a transparent finish. They effectively seal timber to protect against the elements while resisting timber discolouration and deterioration. Varnishes should be inspected every 6-12 months on walk-on surfaces and 12-18 months on non walk-on surfaces with any weathered areas being prepared and recoated. Rejuvenation is easier if the varnish has not been allowed to deteriorate significantly.



Paints

Paints achieve a solid colour finish which shows the texture but hides the grain of the timber. It is recommended for adding colour to any timber surface. Paint offers the highest levels of protection from the elements and requires low levels of maintenance (as a guide, every 5-7 years).



surface mould, grime and naturally occurring tannins. It is suitable for restoring all exterior wood work.







13

Don't worry, it's Wattyl®

Exterior oils, stains and varnishes designed for Australian conditions.

Equipment

There are a number of tools that are required to complete an exterior timber project. Some of the most common pieces of equipment that may be required are:

- Electric sander doors and trim
- Sanding block
- 120 and 240 grit sandpaper
- Long handled scrubbing brush
- Quality paint brush
- Lambswool or synthetic deck applicator or speed brush
- Mineral Turps for clean up of solventbased products
- Water for clean up of water-based products
- Rags for clean up

For further information refer to the Technical Data Sheets available on our website.

Hempel (Wattyl) Australia Pty Ltd. Level 3, 2 Burbank Place, Norwest NSW 2153 ABN 40 000 035 914.

Hempel (Wattyl) New Zealand Limited, 4-14 Patiki Road, Avondale, Auckland, NZ 1026



wattylpaint



wattylpaint



wattyl paints



AUS 132 101 wattyl.com.au

NZ 0800 825 7727 wattyl.co.nz



Image credits: P6 (top) Porter Davis Homes, Astor. P7 (top) Porter Davis Homes, Vancouver, www.porterdavis.com.au. P7 (bottom) Webb & Brown-Neaves, The Planar, www.wbhomes.com.au, photographer D-Max Photography

Note: The information concerning the use and application of these products is given in good faith and is subject to our standard terms and conditions of sale. We reserve the right to alter the product or specification without notice. Because we cannot control the way these products may be used or the conditions to which they may be exposed, we can give no express guarantees in respect of these products or their performance. However certain guarantees may be implied by law.